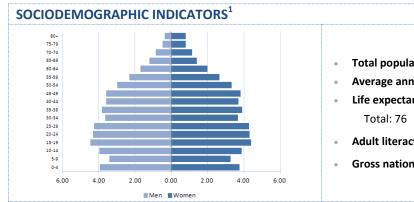
BAHAMAS



Total population: 347,200

Average annual deaths: 1,900

Life expectancy at birth (years):

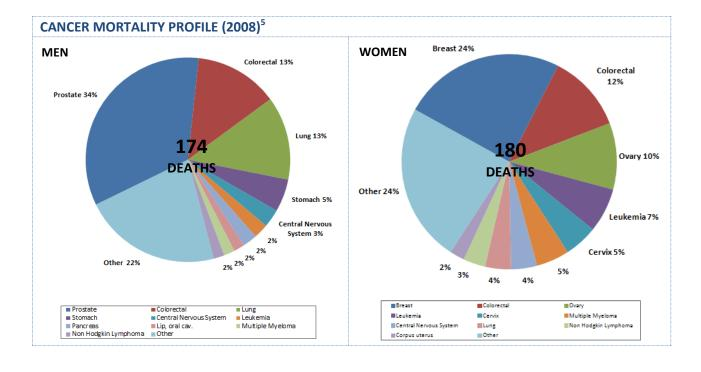
Total: 76 Male: 73 Female: 79

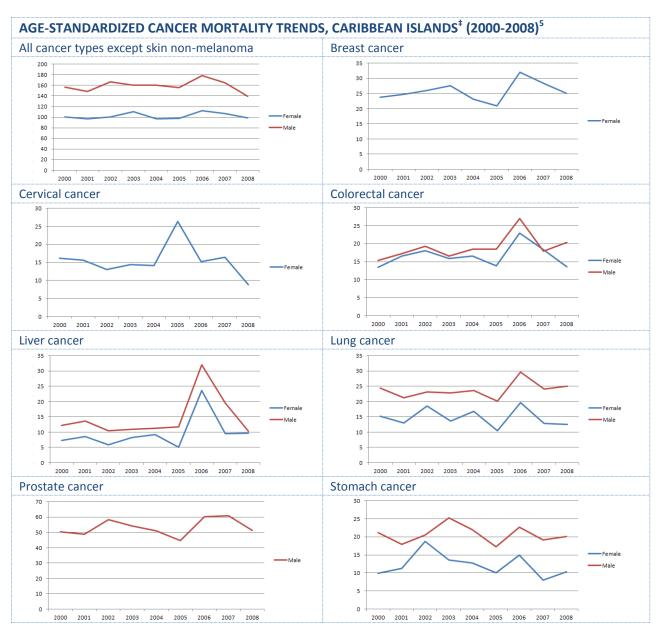
Adult literacy rate: ...

Gross national income US\$ per capita: 29,550

RISK FACTORS			
Prevalence of:	Total (%)	Male (%)	Female (%)
Current tobacco smokers among adults ^{2,a}	•••		•••
Current use of any tobacco product among youth ²	16.4	17.8	15.1
Fruit and vegetable intake in adults ^{1,b}	•••		
Alcohol consumers, past 12 months ³	•••		•••
Low physical activity in adults ^{1,c}	•••		
Obesity among adults (BMI ≥30) ¹	53.0	42.5	60.5
HPV prevalence (women with normal cytology) ⁴	•••		

Notes: a: age-standardized prevalence of tobacco smoking in adults (15 years+); b: % who eat 5 or more servings of fruit and vegetables per day; c: % who are physically active for <600 met minutes; BMI: Body Mass Index; HPV: Human Papillomavirus.





Cancer type	Sex	Number of deaths (2008)	ASMR (2008)	AAPC
All cancer types	Male	1,756	139.49	-0.07
	Female	1,452	98.93	0.57
Breast cancer		286	25.05	1.27
Cervical cancer		78	8.81	-2.26
Colorectal cancer	Male	160	20.33	3.40
	Female	137	13.64	1.19
Liver cancer	Male	51	10.23	4.59
	Female	39	9.69	6.32
Lung cancer Male Female	Male	178	25.11	1.44
	Female	90	12.51	-1.58
Prostate cancer		556	51.35	1.00
	Male	107	20.05	-0.33
	Female	81	10.37	-2.63

Notes: ‡: For this analysis, Caribbean Islands include those countries with very small numbers of annual cancer deaths and which required grouping together to enable trend analysis: Ang Anguilla, Antigua and Barbuda, Aruba, Bahamas, Barbados, Bermuda, Cayman Islands, Dominica, French Guyana, Grenada, Guadalupe, Martinique, Montserrat, Saint Kitts and Nevis, Saint Vincent and the Grenadines, Saint Lucia, Turks and Caicos Islands, Virgin Islands (UK) and Virgin Islands (USA); ASMR: Age-standardized mortality rate; AAPC: Average annual percent change; *: The AAPC is significantly different from zero at p=0.05.

CANCER PLANS AND CANCER REGISTRATION ⁶			
National integrated NCD policy, strategy or action plan			
Is there a national integrated NCD policy, strategy or action plan?	Under development		
Is cancer included in the overall NCD plan?	Yes		
First year of implementation	N/A		
Cancer policy, strategy or action plan			
Is there a cancer policy, strategy or action plan?	No		
First year of implementation	N/A		
Cancer registry			
Is there a cancer registry?	No		
Scope (national vs. subnational)?	N/A		
Type of registry (population vs. hospital based)?	N/A		
Last year with available data	N/A		

CANCER PRIMARY PREVENTION POLICIES				
Tobacco control ²				
Smoke free environments?	Up to two types of public places completely smoke-free			
Raised taxes on tobacco?	Taxes are 38% of the final price			
Health warning labels about the dangers of tobacco?	No warnings or small warnings			
Bans on tobacco advertising, promotion and sponsorship?	Complete absence of ban, or ban does not cover national television, radio and print media			
Overweight and obesity prevention and control ⁶				
Is there a policy, strategy or action plan for reducing overweight/obesity? (First year of implementation)	No			
Harmful use of alcohol prevention and control ⁶				
Is there a policy, strategy or action plan for reducing harmful use of alcohol? (First year of implementation)	No			
HPV vaccination in national immunization program? ⁷	No			
Year of introduction/target age group/delivery strategy	N/A			
Estimated 3-dose coverage (calendar year)	N/A			
HBV vaccination in national immunization program? ⁸	Yes			
Year of introduction/target age group	2001/2m-4m-6m			
Estimated 3-dose coverage (2012)	96%			

CANCER SCREENING		
Cervical cancer		
Guidelines ⁹		
Are there cervical cancer screening guidelines available?	Yes	
Guideline recommendations* (tests/age groups/frequency)	Pap Test/sexually active women or women aged 21 and older/annual	
Availability and coverage of screening services		
Cervical cytology ⁶	Generally available in the public and the private sectors	
Visual inspection with acetic acid ⁶	Generally available in the public and the private sectors	
Screening coverage		

Note: *Ministry of health recommendations

CANCER SCREENING		
Breast cancer		
Guidelines ⁹		
Are there breast cancer screening guidelines available?	Yes	
Guideline recommendations* (tests/age groups/frequency)	Breast self-examination/monthly	
Availability and coverage of screening services		
Clinical breast examination ⁶	Generally available in the public and the private sectors	
Mammography ⁶	Generally available in the public and the private sectors	
Screening coverage		
Colorectal cancer		
Guidelines		
Are there colorectal cancer screening guidelines available?		
Guideline recommendations (tests/age groups/frequency)		
Availability and coverage of screening services		
Fecal occult blood test or fecal immunological test ⁶	Generally available in the public and the private sectors	
Exam or colonoscopy ⁶	Generally <u>not</u> available in the public sector and generally available in the private sector	
Screening coverage		

Note: *Ministry of health recommendations

CANCER TREATMENT AND PALLIATIVE CARE				
Radiotherapy ¹⁰		Oral morphine ⁶		
Availability in the public health sector ⁶ ?	Yes	Availability in the public health sector ⁶ ?	Yes	
Total energy teletherapy units/million inhabitants	2.8	Covered by health insurance or publically funded?	Yes	
Total radiotherapy centers	1	Appears in the national list of essential medicines?	Yes	
Radiation oncologists	3	Opioid consumption ¹¹		
Medical physicists	3	Total morphine equivalence, per capita	10.76	
Chemotherapy ⁶	•	Community/home care ⁶	•	
Availability of services in the public health sector?	Generally available	Are community/home care services available in the public sector for people with advanced stages of NCDs?	Generally available	

 $Notes: ...: Information \ not \ available; \ N/A: \ Not \ applicable; \ m: \ months.$

Sources:

- (1) PAHO. Non communicable Diseases in the Americas: Basic Health Indicators 2011. Washington D.C, USA, 2011.
- (2) PAHO. Tobacco Control Report for the Region of the Americas, 2013. Washington D.C, USA, 2013.
- (3) WHO. Global Information System on Alcohol and Health, retrieved August 28,2013, from http://bit.ly/17zhuqZ.
- $\textbf{(4)} \ \mathsf{ICO.} \ \mathsf{Information} \ \mathsf{Center} \ \mathsf{on} \ \mathsf{HPV} \ \mathsf{and} \ \mathsf{Cancer}, \mathsf{retrieved} \ \mathsf{August} \ \mathsf{28, 2013, from} \ \underline{\mathsf{http://www.hpvcentre.net/}} \ .$
- (5) PAHO/WHO Mortality Database, 2012.
- (6) PAHO/WHO Survey on National Capacity for the Prevention and Control of Non-communicable Diseases, 2013.
- (7) Markowitz LE et al. Vaccine. 2012 Nov 20; 30 Suppl 5:F139-48.
- (8) PAHO/WHO Comprehensive Family Immunization Unit. Year of introduction-- Country Reports to PAHO/WHO; Schedules--PAHO/WHO Immunization Country Profiles, retrieved August 28, 2013, from http://bit.ly/ldn4Td3; Coverage--PAHO/WHO Immunization Reported Coverage in the Americas, by vaccine, retrieved August 28, 2013 from http://bit.ly/ldn59ZK.
- (9) Ministry of Health of Bahamas. Breast and cervical cancer screening recommendations, available from: http://bit.ly/1d0LTm4.
- (10) WHO/IAEA Directory of Radiotherapy Centers (DIRAC) Database, retrieved August 28, 2013 from http://www-naweb.iaea.org/nahu/dirac/.
- (11) University of Wisconsin. WHO Collaborating Centre for Pain Policy and Palliative Care, Opioid Consumption Database 2010, retrieved August 28, 2013, from http://www.painpolicy.wisc.edu/countryprofiles/amro.