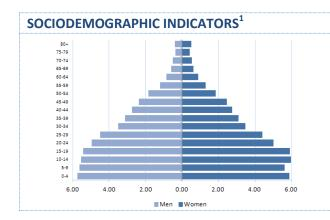
BELIZE



Total population: 317,900

Average annual deaths: 1,200

Life expectancy at birth (years):

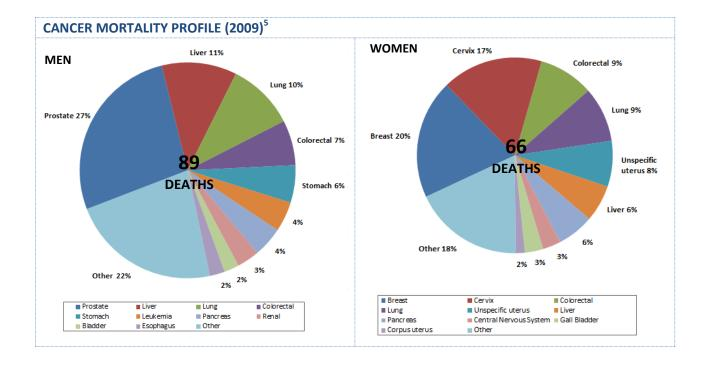
Total: 76 Male: 75 Female: 78

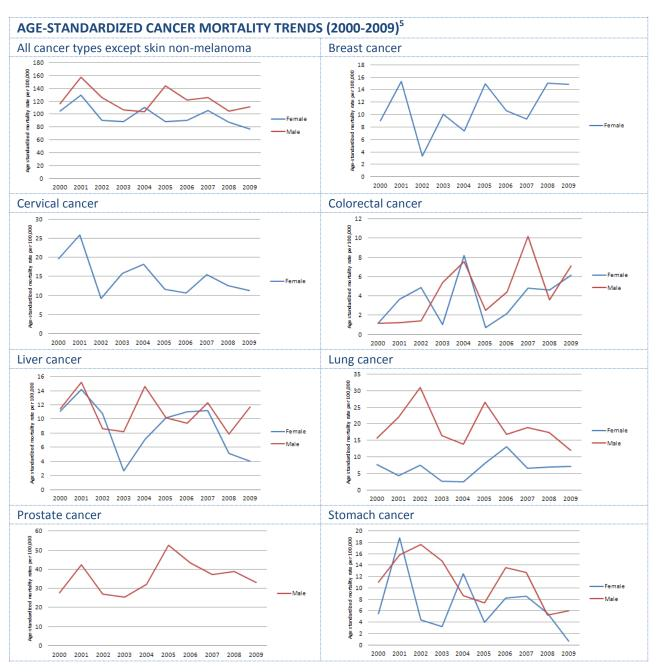
Adult literacy rate: ...

Gross national income US\$ per capita: 3,740

| RISK FACTORS | | | |
|---|-----------|----------|------------|
| Prevalence of: | Total (%) | Male (%) | Female (%) |
| Current tobacco smokers among adults ^{2,a} | 12.0 | 22.0 | 2.0 |
| Current use of any tobacco product among youth ² | 18.3 | 21.8 | 15.3 |
| Fruit and vegetable intake in adults ^{1,b} | | | |
| Alcohol consumers, past 12 months ³ | 35.4 | 51.2 | 19.4 |
| Low physical activity in adults ^{1,c} | 42.7 | 40.4 | 45.0 |
| Obesity among adults (BMI ≥30) ¹ | 37.9 | 26.7 | 48.8 |
| HPV prevalence (women with normal cytology) ⁴ | | | 10.1 |

Notes: a: age-standardized prevalence of tobacco smoking in adults (15 years+), 2011; b: % who eat 5 or more servings of fruit and vegetables per day; c: % who are physically active for <600 met minutes; BMI: Body Mass Index; HPV: Human Papillomavirus.





| Cancer type | Sex | (AAPC) of age-standardized mo | ASMR (2009) | AAPC |
|-------------------------|--------|-------------------------------|-------------|-------|
| | | ` ' | | |
| All cancer types | Male | 89 | 112.25 | -1.91 |
| | Female | 66 | 77.14 | -2.94 |
| Breast cancer | | 13 | 14.85 | - |
| Cervical cancer | | 11 | 11.29 | = |
| Colorectal cancer | Male | 6 | 7.51 | - |
| | Female | 6 | 6.55 | - |
| Liver cancer | Male | 10 | 12.13 | - |
| | Female | 4 | 4.39 | - |
| Lung cancer Male Female | Male | 9 | 12.27 | - |
| | Female | 6 | 7.46 | - |
| Prostate cancer | | 24 | 33.05 | - |
| Stomach cancer | Male | 5 | 6.39 | - |
| | Female | 1 | 1.04 | - |

Notes: ASMR: Age-standardized mortality rate; AAPC: Average annual percent change; *: The AAPC is significantly different from zero at p=0.05.

| CANCER PLANS AND CANCER REGISTRATION ⁶ | | |
|---|-------------------|--|
| National integrated NCD policy, strategy or action plan | | |
| Is there a national integrated NCD policy, strategy or action plan? | Under development | |
| Is cancer included in the overall NCD plan? | Yes | |
| First year of implementation | N/A | |
| Cancer policy, strategy or action plan | | |
| Is there a cancer policy, strategy or action plan? | Under development | |
| First year of implementation | N/A | |
| Cancer registry | | |
| Is there a cancer registry? | No | |
| Scope (national vs. subnational)? | N/A | |
| Type of registry (population vs. hospital based)? | N/A | |
| Last year with available data | N/A | |

| CANCER PRIMARY PREVENTION POLICIES | | | |
|--|---|--|--|
| Tobacco control ² | | | |
| Smoke free environments? | Up to two types of public places completely smoke-free | | |
| Raised taxes on tobacco? | Taxes are 21% of the final price | | |
| Health warning labels about the dangers of tobacco? | No warning or small warning | | |
| Bans on tobacco advertising, promotion and sponsorship? | Complete absence of ban, or ban does not cover national television, radio and print media | | |
| Overweight and obesity prevention and control ⁶ | | | |
| Is there a policy, strategy or action plan for reducing overweight/obesity? (First year of implementation) | Under development | | |
| Harmful use of alcohol prevention and control ⁶ | | | |
| Is there a policy, strategy or action plan for reducing harmful use of alcohol? (First year of implementation) | Under development | | |
| HPV vaccination in national immunization program? ⁷ | No | | |
| Year of introduction/target age group/delivery strategy | N/A | | |
| Estimated 3-dose coverage (calendar year) | N/A | | |
| HBV vaccination in national immunization program? ⁸ | Yes | | |
| Year of introduction/target age group | 2000/2m-4m-6m; >12 years | | |
| Estimated 3-dose coverage (2012) | 98% | | |

| CANCER SCREENING | | | |
|---|---|--|--|
| Cervical cancer | | | |
| Guidelines | | | |
| Are there cervical cancer screening guidelines available? | | | |
| Guideline recommendations (tests/age groups/frequency) | | | |
| Availability and coverage of screening services | | | |
| Cervical cytology ⁶ | Generally available in the public and the private sectors | | |
| Visual inspection with acetic acid ⁶ | Generally <u>not</u> available in the public sector/ Information not known for the private sector | | |
| Screening coverage | | | |

| CANCER SCREENING | | | |
|--|---|--|--|
| Breast cancer | | | |
| Guidelines | | | |
| Are there breast cancer screening guidelines available? | ••• | | |
| Guideline recommendations (tests/age groups/frequency) | | | |
| Availability and coverage of screening services | | | |
| Clinical breast examination ⁶ | Generally available in the public and the private sectors | | |
| Mammogram ⁶ | Generally <u>not</u> available in the public sector and generally available in the private sector | | |
| Screening coverage | | | |
| Colorectal cancer | | | |
| Guidelines | | | |
| Are there colorectal cancer screening guidelines available? | | | |
| Guideline recommendations (tests/age groups/frequency) | | | |
| Availability and coverage of screening services | | | |
| Fecal occult blood test or fecal immunological test ⁶ | Generally available in the public and the private sectors | | |
| Exam or colonoscopy ⁶ | Generally available in the public and the private sectors | | |
| Screening coverage | | | |

| CANCER TREATMENT AND PALLIATIVE CARE | | | | |
|--|-----------------------------------|--|------------------------|--|
| Radiotherapy ⁹ | | Oral morphine ⁶ | | |
| Availability of services in the public health sector? ⁶ | Generally <u>not</u> available | Availability in the public health sector? | Generally available | |
| Total energy teletherapy units/million inhabitants | | Covered by health insurance or publically funded? | Yes | |
| Total radiotherapy centers | | Appears in the national list of essential medicines? | Yes | |
| Radiation oncologists | | Opioid consumption ¹⁰ | | |
| Medical physicists | | Total morphine equivalence, per capita | ••• | |
| Chemotherapy ⁶ | | Community/home care ⁶ | | |
| Availability of services in the public health sector? | Generally <u>not</u> available | Are community/home care services available in the public sector for people with advanced stages of NCDs? | Generally available | |

 $Notes: ...: Information \ not \ available; \ N/A: \ Not \ applicable; \ m: \ months.$

Sources:

- (1) PAHO. Non communicable Diseases in the Americas: Basic Health Indicators 2011. Washington D.C, USA, 2011.
- (2) PAHO. Tobacco Control Report for the Region of the Americas, 2013. Washington D.C, USA, 2013.
- (3) WHO. Global Information System on Alcohol and Health, retrieved August 28,2013, from http://bit.ly/17zhuqZ.
- $\textbf{(4)} \ \mathsf{ICO.} \ \mathsf{Information} \ \mathsf{Center} \ \mathsf{on} \ \mathsf{HPV} \ \mathsf{and} \ \mathsf{Cancer}, \ \mathsf{retrieved} \ \mathsf{August} \ \mathsf{28,2013, from} \ \underline{\mathsf{http://www.hpvcentre.net/}} \ .$
- (5) PAHO/WHO Mortality Database, 2012.
- (6) PAHO/WHO Survey on National Capacity for the Prevention and Control of Non-communicable Diseases, 2013.
- (7) Markowitz LE et al. Vaccine. 2012 Nov 20; 30 Suppl 5:F139-48.
- (8) PAHO/WHO Comprehensive Family Immunization Unit. Year of introduction-- Country Reports to PAHO/WHO; Schedules--PAHO/WHO Immunization Country Profiles, retrieved August 28, 2013, from http://bit.ly/1dn4Td3; Coverage--PAHO/WHO Immunization Reported Coverage in the Americas, by vaccine, retrieved August 28, 2013 from http://bit.ly/1dn59ZK.
- (9) WHO/IAEA Directory of Radiotherapy Centers (DIRAC) Database, retrieved August 28, 2013 from http://www-naweb.iaea.org/nahu/dirac/.
- (10) University of Wisconsin. WHO Collaborating Centre for Pain Policy and Palliative Care, Opioid Consumption Database 2010, retrieved August 28, 2013, from http://www.painpolicy.wisc.edu/countryprofiles/amro.