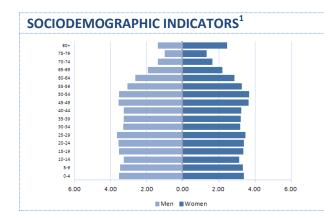
## **UNITED STATES OF AMERICA**



Total population: 313,085,400

Average annual deaths: 2,621,700

• Life expectancy at birth (years):

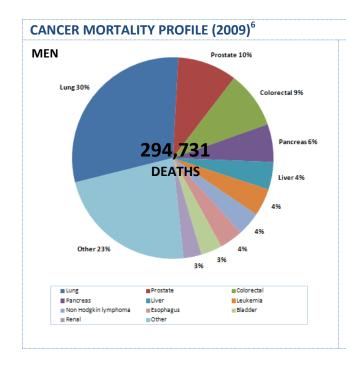
Total: 79 Male: 76 Female: 81

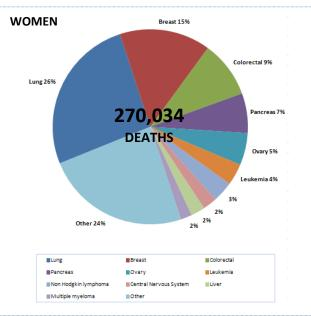
Adult literacy rate: ...

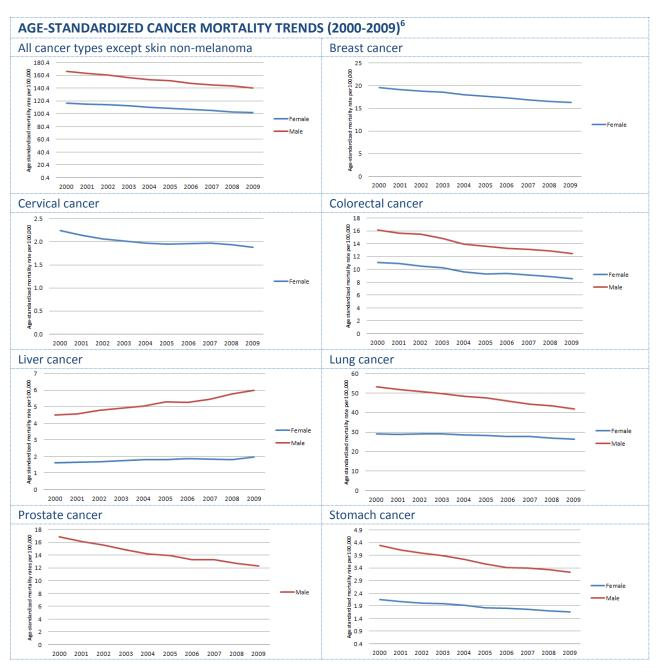
Gross national income US\$ per capita: 46,360

RISK FACTORS			
Prevalence of:	Total (%)	Male (%)	Female (%)
Current tobacco smokers among adults <sup>2,a</sup>	19.0	21.6	16.5
Current use of any tobacco product among youth <sup>3</sup>	8.0	8.2	7.8
Fruit and vegetable intake in adults <sup>1,b</sup>	23.4	19.2	27.7
Alcohol consumers, past 12 months <sup>4</sup>	65.4	71.7	59.5
Low physical activity in adults <sup>1,c</sup>	40.5	43.5	47.4
Obesity among adults (BMI ≥30) <sup>1</sup>	26.9	28.6	26.0
HPV prevalence (women with normal cytology) <sup>5</sup>			13.3

Notes: a: Adults 18 years and older; b: % who eat 5 or more servings of fruit and vegetables per day; c: % who are physically active for <600 met minutes; BMI: Body Mass Index; HPV: Human Papillomavirus.







Cancer type	Sex Number of deaths (2009)		ASMR (2009)	AAPC
All cancer types	Male	294,731	141.05	-1.85*
	Female	270,034	102.03	-1.53*
Breast cancer		40,684	16.31	-2.10*
Cervical cancer		3,913	1.88	-1.8*
Colorectal cancer	Male	26,976	12.89	-2.81*
	Female	25,424	8.93	-2.76*
Liver cancer	Male	13,038	6.40	2.94*
	Female	6,319	2.36	1.51*
	Male	87,744	42.31	-2.6*
	Female	70,417	26.82	-1.0*
Prostate cancer		28,091	12.28	-3.4*
Stomach cancer	Male	6,666	3.22	-3.1*
	Female	4,522	1.65	-2.83*

Notes: ASMR: Age-standardized mortality rate; AAPC: Average annual percent change; \*: The AAPC is significantly different from zero at p=0.05.

CANCER PLANS AND CANC	ER REGISTRATION <sup>7</sup>
National integrated NCD policy, strategy or action plan	
Is there a national integrated NCD policy, strategy or action plan?	Yes
Is cancer included in the overall NCD plan?	Yes
First year of implementation	2010
Cancer policy, strategy or action plan	
Is there a cancer policy, strategy or action plan?	Yes
First year of implementation	2010
Cancer registry	
Is there a cancer registry?	Yes
Scope (national vs. subnational)?	National
Type of registry (population vs. hospital based)?	Population based
Last year with available data	2009

CANCER PRIMARY PREVE	NTION POLICIES
Tobacco control <sup>3</sup>	
Smoke free environments?	Up to two types of public places completely smoke-free
Raised taxes on tobacco?	Taxes are 43% of the final price
Health warning labels about the dangers of tobacco?	Medium size warning with all appropriate features or large warning lacking one or more appropriate features
Bans on tobacco advertising, promotion and sponsorship?	Complete lack of ban, or ban that does not cover national television, radio and print media
Overweight and obesity prevention and control <sup>7</sup>	
Is there a policy, strategy or action plan for reducing overweight/obesity? (First year of implementation)	Yes (2010)
Harmful use of alcohol prevention and control <sup>7</sup>	
Is there a policy, strategy or action plan for reducing harmful use of alcohol? (First year of implementation)	Yes (2010)
HPV vaccination in national immunization program?8	Yes
Year of introduction/target age group/delivery strategy	2006/boys and girls aged 11-12 years/primary care providers and health centers
Estimated 3-dose coverage (calendar year)	32% of target population (2010)
HBV vaccination in national immunization program? <sup>9</sup>	Yes
Year of introduction/target age group	1991/newborn, 1-2m, 6-18m
Estimated 3-dose coverage (calendar year)	91%

CANCER SCREENING		
Cervical cancer		
Guidelines <sup>10</sup>		
Are there cervical cancer screening guidelines available?	Yes	
Guideline recommendations (tests/age groups/frequency)  Pap test/21-65 years of age/every 3 years HPV and cytology/30-65 years of age/every 5		
Availability and coverage of screening services		
Cervical cytology <sup>7</sup>	Generally available in the public and the private sectors	
Visual Inspection with acetic acid <sup>7</sup>	Generally <u>not</u> available in the public and the private sectors	
Screening coverage <sup>11</sup>	83% of women with a Pap test within the past 3 years (2010)	

CANCER SCREENING		
Breast cancer		
Guidelines <sup>12</sup>		
Are there breast cancer screening guidelines available?	Yes	
Guideline recommendations (tests/age groups/frequency)	Mammography/50-74 years of age/every 2 years	
Availability and coverage of screening services		
Clinical breast examination <sup>7</sup>	Generally available in the public and the private sectors	
Mammography <sup>7</sup>	Generally available in the public and the private sectors	
Screening coverage <sup>11</sup>	70.4% women 50-74 with a mammogram in the past 2 years (2010)	
Colorectal cancer		
Guidelines <sup>13</sup>		
Are there colorectal cancer screening guidelines available?	Yes	
Guideline recommendations (tests/age groups/frequency)	Fecal occult blood test, sigmoidoscopy or colonoscopy/50-75 years of age	
Availability and coverage of screening services		
Fecal occult blood test or fecal immunological test <sup>7</sup>	Generally available in the public and the private sectors	
Exam or colonoscopy <sup>7</sup>	Generally available in the public and the private sectors	
Screening coverage <sup>11</sup>	58.6% adults up-to-date with colorectal cancer screening (2010)	

CANCER	TREATME	NT AND PALLIATIVE CARE		
Radiotherapy <sup>14</sup>		Oral morphine <sup>7</sup>		
Availability of services in the public health sector? $^{7}$	Generally available	Availability in the public health sector?	Generally available	
Total energy teletherapy units/million inhabitants	12.6	Covered by health insurance or publically funded?	Yes	
Total radiotherapy centers	2,734	Appears in the national list of essential medicines?	Yes	
Radiation oncologists	2,683	Opioid consumption <sup>15</sup>		
Medical physicists	1,739	Total morphine equivalence, per capita	693.45	
Chemotherapy <sup>7</sup>		Community/home care <sup>7</sup>		
Availability of services in the public health sector?	Generally available	Are community/home care services available in the public health sector for people with advanced stages of NCDs?	Generally available	

Notes: ...: Information not available; N/A: Not applicable; m: months.

## Sources:

- (1) PAHO/WHO. Non communicable Diseases in the Americas: Basic Health Indicators 2011. Washington D.C, USA, 2011.
- (2) WHO Report on the Global Tobacco Epidemic, 2013, retrieved August 28, 2013 from <a href="http://www.who.int/tobacco">http://www.who.int/tobacco</a>
- (3) PAHO/WHO. Tobacco Control Report for the Region of the Americas, 2013. Washington D.C, USA, 2013.
- (4) WHO. Global Information System on Alcohol and Health, retrieved August 28,2013, from <a href="http://bit.ly/17zhuqZ">http://bit.ly/17zhuqZ</a>.
- (5) ICO. Information Center on HPV and Cancer, retrieved August 28, 2013, from <a href="http://www.hpvcentre.net/">http://www.hpvcentre.net/</a>.
- (6) PAHO/WHO Mortality Database, 2012.
- (7) PAHO/WHO Survey on National Capacity for the Prevention and Control of Non-communicable Diseases, 2013.
- (8) Markowitz LE et al. Vaccine. 2012 Nov 20; 30 Suppl 5:F139-48.
- (9) PAHO/WHO Comprehensive Family Immunization Unit. Immunization Country Profiles, retrieved August 28, 2013, from <a href="http://bit.ly/1dn4Td3">http://bit.ly/1dn4Td3</a>: Immunization Reported Coverage in the Americas, by vaccine, retrieved August 28, 2013 from <a href="http://bit.ly/1dn59ZK">http://bit.ly/1dn59ZK</a>.
- (10) U.S: Preventive Services Task Force. Screening for cervical cancer. Current recommendation, 2012, retrieved August 28, 2013, from: http://bit.ly/cyDcWi.
- (11) Cancer Screening-United States, 2010. MMWR, January 27, 2012/61(03);41-45, retrieved August 28, 2013, from: http://l.usa.gov/14n4i81.
- (12) U.S: Preventive Services Task Force. Screening for breast cancer. 2009, retrieved August 28, 2013, from: http://bit.ly/aJJ607.
- (13) U.S: Preventive Services Task Force. Screening for colorectal cancer. 2008, retrieved August 28, 2013, from: http://bit.ly/f2eT5q
- (14) WHO/IAEA Directory of Radiotherapy Centers (DIRAC) Database, retrieved August 28, 2013 from http://www-naweb.iaea.org/nahu/dirac/.
- (15) University of Wisconsin. WHO Collaborating Centre for Pain Policy and Palliative Care, Opioid Consumption Database 2010, retrieved August 28, 2013, from <a href="http://www.painpolicy.wisc.edu/countryprofiles/amro">http://www.painpolicy.wisc.edu/countryprofiles/amro</a>.

4