MEXICC

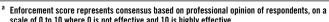
Population: 106 534 880

Income group: Middle

Gross national income per capita: \$8 340

	INSTITUTIONAL FRAMEWORK		
	Lead agency Funded in national budget	National Council of Injury Prevention (CONAPRA) Yes	
	National road safety str Measurable targets Funded	rategy Yes Yes Yes	


NATIONAL LEGISLATION		
Speed limits set nationally Local authorities can set lower limits Maximum limit urban roads Enforcement ^a	Yes Yes 40–80 km/h 0 1 2 3 4 5 6 7 8 9 10	
Drink-driving law BAC limit – general population BAC limit – young or novice drivers Random breath testing and/or police check Road traffic deaths involving alcohol Enforcement ^a	Yes n/a ^b n/a ^b spoints Yes — 0 1 2 (3) 4 5 6 7 8 9 10	
Motorcycle helmet law Applies to all riders Helmet standards mandated Helmet wearing rate Enforcement ^a	Yes Yes Yes — 0 1 2 3 4 5 6 7 8 9 10)
Seat-belt law Applies to all occupants Seat-belt wearing rate Enforcement ^a	Yes Yes — 0 1 2 3 4 5 6 7 8 9 10))
Child restraints law Enforcement ^a	Y es 0 1 2 3 4 5 6 7 8 9 10)



scale of 0 to 10 where 0 is not effective and 10 is highly effective.

BAC limits are set at the subnational level (0.08 g/dl in the Federal District and most cities).

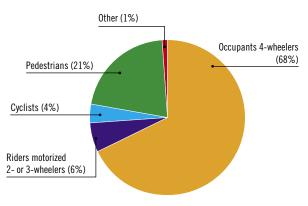
VEHICLE STANDARDS				
Car manufacturers required to adhere to standards on Fuel consumption Seat-belt installation for all seats				
ROAD SAFETY AUDITS				
Formal audits required for major new road construction Regular audits of existing road infrastructure	projects	No Yes		
PROMOTING ALTERNATIVE TRANSPORT				
National policies to promote walking or cycling National policies to promote public transportation		national) national)		



DATA	
Reported road traffic fatalities (2006) 17 003° (78% males, 22% females)	
Reported non-fatal road traffic injuries (2006) 603 541 ^d	
Costing study available	

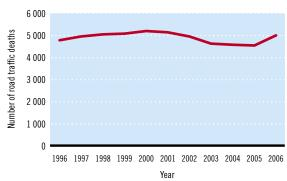
- National Institute of Statistics Geography and Information data, defined as died at the crash scene.
 Health data.

DEATHS BY ROAD USER CATEGORY



Source: 2006, National Institute of Statistics Geography and Information

TRENDS IN ROAD TRAFFIC DEATHS



Source: Vital Statistics

REGISTERED VEHICLES	
24 970 879 total (2006)	
Motorcars	66%
Motorized 2- and 3-wheelers	3%
Trucks	30%
Buses	1%